

SWISS RESPONSIBLE INDICES

SWISS EQUITIES AND CHF BONDS ESG INDICES "POWERED BY ETHOS", CALCULATED BY SIX






1. Ethos today

2. Ethos indices

3. Swiss Responsible Equity Index (SREI) 3a) Methodology 3b) Composition 3c) Performance

4. Swiss Responsible Bond Index (SRBI) ^{4a)} Methodology

- 4b) Composition
- 4c) Performance





THE ETHOS GROUP - PIONEER OF SRI* IN SWITZERLAND SINCE 1997 WWW.ETHOSFUND.CH



OUR RAISON D'ÊTRE

- Promotion of socially responsible investing (SRI)
- Fostering of a stable and prosperous socio-economic environment



OUR SERVICES

- Exercise of voting rights
- Shareholder dialogue
- ESG analyses
- Investment solutions (funds & indices)
- Reporting solutions
- Education



OUR MEMBERS

- Over 250 pension funds
- Represents approx. 2 million insured persons
- Approx. one third of 2nd pillar assets in Switzerland



WHAT SETS ETHOS APART

OPINION LEADER WITH OVER 25 YEARS' EXPERIENCE IN SUSTAINABILITY

INDEPENDENCE

- Non-profit organisation, founded by and for pension funds
- Financed exclusively by the clients of Ethos Services
- Fully independent of the analysed companies

PROFESSIONALISM

- Excellent knowledge of the companies, in particular through the exercise of voting rights and shareholder dialogue
- Approx. 40 employees in Geneva and Zurich, including more than 20 analysts
- Collaboration with internationally recognised institutional partners

TRANSPARENCY

- Own corporate governance documents (Charter, SRI Principles, annual report and accounts, etc.)
- Communication of voting recommendations five days before general meetings
- Engagement topics with the companies



SYNERGIES BETWEEN THE ACTIVITIES, ALL DEDICATED TO SRI A GLOBAL APPROACH CONTRIBUTING TO A SOLID COMPANY KNOWLEDGE

ETHOS INVESTMENT SOLUTIONS

approx. CHF 5.6 billion as of 30.09.2024

of which approx. CHF 1.7 billion replicating Ethos indices (funds and mandates)

SUSTINABILITY ANALYSIS

PROXY VOTING

SHAREHOLDER DIALOGUE

Covered universe SPI SBI AAA-BBB MSCI World MSCI EM Top 250 Covered universe SPI MSCI Europe (ex CH) Top 200 MSCI NAM Top 200 MSCI Asia Pacific Top 100 and more

> 230 clients (approx. CHF 60 bn)

Ethos Engagement Pool Switzerland 189 members

Ethos Engagement Pool International 117 members

Engagement Services Various banks and asset managers

Analysis of over 2,000 companies and issuers

Analysis of over 800 companies


Universe of 2,000 companies



- **1**. Ethos today
- 2. Ethos indices

3. Swiss Responsible Equity Index (SREI) ^{3a)} Methodology ^{3b)} Composition ^{3c)} Performance

- 4. Swiss Responsible Bond Index (SRBI)
 - 4a) Methodology
 - 4b) Composition
 - 4c) Performance





A FAMILY OF SUSTAINABLE INDICES DEVELOPED BY ETHOS, CALCULATED BY SIX AND MSCI DIRECT LINK

SWISS EQUITIES	CHF BONDS	INTERNATIONAL EQUITIES
ESG INDICES		
SREI Launched in 2024	SRBI Launched in 2024	Ethos Index on MSCI World +0.13% p.a. since 2015*
GOVERNANCE INDICES	Assets under management replica CHF 1.7 bn as of 30.09.2024	ting all Ethos indices:
ESCGI +0.34% p.a. since 2017*		
ESCGI Large +0.53% p.a. since 2019*		

*Annualised outperformance at 30.09.2024 compared with the reference index since the index was launched. Past performance is not indicative of future performance.

ethos

SWISS RESPONSIBLE INDICES NEW ESG INDICES «POWERED BY ETHOS», CALCULATED BY SIX

- Ethos launches two new sustainability indices in 2024:
 - > A Swiss equity index: Swiss Responsible Equity Index (SREI)
 - > A CHF bond index: Swiss Responsible Bond Index (SRBI)
- Ethos aims to promote investment in and financing of issuers whose extra-financial performance is more sustainable than that of their peers.
- These sustainable indices are based on the SPI and SBI AAA-BBB indices and exclude companies/issuers whose ESG practices are deemed insufficient by Ethos.
- These indices allow investors to reduce the ESG risks of their investments while maintaining a diversified exposure to the Swiss equity and CHF bond markets (low tracking error compared to the base indices).

NEW ESG INDICES "POWERED BY ETHOS", CALCULATED BY SIX

	SREI	SRBI
BASIS UNIVERSE	SPI	SBI AAA-BBB
MIN. ESG RATING	B+	B+
EXCLUSIONS	According to the Ethos Charter*	According to the Ethos Charter [*] & asset-backed securities
WEIGHTING	Market capitalisation**	Market value
REBALANCING	Annual (September)	Monthly
LAUNCH DATE	29.12.2023	28.03.2024
PERFORMANCE START DATE***	24.09.2018	01.01.2019
NUMBER OF ISSUERS IN THE INDEX (BASIS UNIVERSE) AS OF 30.09.2024	140 companies (SPI: 202)	276 issuers (SBI AAA-BBB: 344)
WEIGHT OF NON-ELIGIBLE ISSUERS	1.6%	6.4%

^{*} This includes companies that do not fulfil the criteria of the Swiss Association for Responsible Investment (SVVK-ASIR) and/or the principles of the UN Global Compact (UNGC).

** Free float adjusted. Maximum weight per security (cap): 20%.


*** The performance until launch date is a backtested performance calculated by SIX.



- **1**. Ethos today
- 2. Ethos indices
- 3. Swiss Responsible Equity Index (SREI) 3a) Methodology 3b) Composition

3c) Performance

- 4. Swiss Responsible Bond Index (SRBI)
 - 4a) Methodology
 - 4b) Composition
 - 4c) Performance





CONSTRUCTION PROCESS OF THE SREI

INITIAL UNIVERSE

SPI (202 companies)

NEGATIVE SCREENING

Product and conductbased exclusions

Excluded companies (4): in sensitive sectors and / or serious controversy (rating C)

POSITIVE SCREENING

Extra-financial sustainability requirement : Rating min. B+

Unadmitted companies (58): with a rating of B-

FINAL UNIVERSE

SREI (140 companies)



PRODUCT-SPECIFIC EXCLUSIONS

CRITERION: REVENUES FROM THE FOLLOWING SECTORS > 5%

A	Conventional weapons
8	Non-conventional weapons (systematically excluded)
•	Gambling
СМО	Genetically modified organisms (GMOs) in agrochemical industry
	Nuclear energy
(18)	Adult entertainment

<u>\$</u> \$	Tobacco
	Thermal coal
* .	Oil sands
	Fossil fuels extracted by hydraulic fracturing
*	Arctic oil and gas
ı å i	Transport in oil and gas pipelines and storage of unconventional fossil fuels



CONDUCT-BASED EXCLUSIONS CRITERION: AT LEAST ONE MAJOR CONTROVERSY

CATEGORIES OF CONTROVERSIES

- **ENVIRONMENT**: serious environmental damage such as pollution, deforestation, etc.
- **SOCIAL**: human rights violations, child labor, etc.
- **GOVERNANCE:** functioning of the board of directors, remuneration, etc.
- **BUSINESS ETHICS**: Cartel and market manipulation, corruption, etc.
- **PRODUCTS**: product safety, controversial financing and investments, etc.

CLASSIFICATION OF CONTROVERSIES

- **INDIVIDUAL**: the company faces accusations for acts it alone has committed.
- **TRANSVERSAL**: the same problem affects several companies at the same time, to similar degrees or with significant variations between the companies concerned.



ETHOS ASSESSMENT METHODOLOGY (I) QUANTITATIVE ESG-SCORE



ESG SCORE (0 - 100)

For each of the 3 pillars, there are indicators common to all sectors, as well as indicators specific to one (or more) sector(s). The weighting of the indicators varies according to the company's sector and country.



ETHOS ASSESSMENT METHODOLOGY (II) FROM ESG SCORE TO ESG RATING

		ESG SCORE (z-score compared with companies in the same sector)						
		Below -1 standard deviation	Below mean	Above mean	Above +1 standard deviation			
/EL SY	none / minor	B-	B+	A-	A+			
I LEVE /ERSY	moderate	B-	B+	A-	A-			
VIAXIMUM LEVEL OF CONTROVERSY	serious	B-	B-	B+	B+			
AAXIMU 0 CONTRC	severe	B-	B-	B-	B-			
M⊿ CC	major	С	С	С	С			
Investmer	nt universe							

* The company is involved in one or more cases with damage considered particularly significant. Note that the frequent occurrence of serious controversies may constitute a severe controversy.

** The company is involved in one or more cases with uncontrolled damage of extremely serious scope. These generally reflect common practice within the company and may be in violation of international law.




- **1**. Ethos today
- 2. Ethos indices

3. Swiss Responsible Equity Index (SREI)

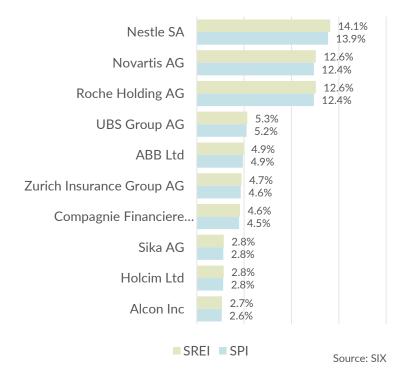
3a) Methodology3b) Composition3c) Performance

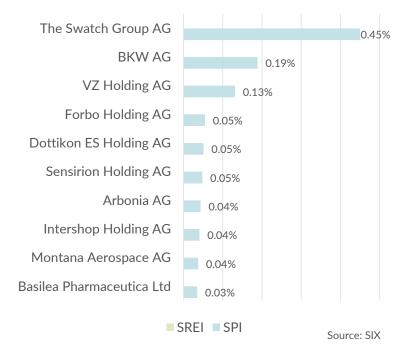
- 4. Swiss Responsible Bond Index (SRBI) ^{4a)} Methodology
 - 4b) Composition
 - 4c) Performance





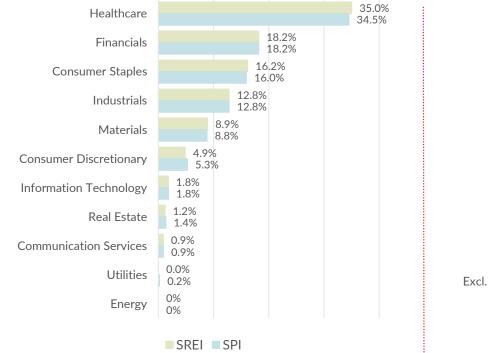
SREI'S 10 LARGEST POSITIONS AND 10 LARGEST EXCLUSIONS AS OF 30.09.2024

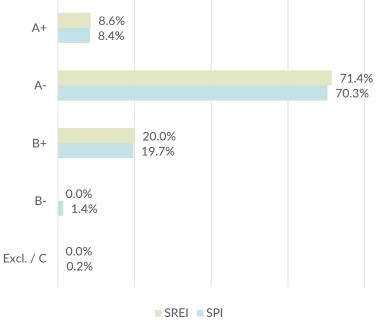






BREAKDOWN BY SECTOR (GICS) & ETHOS ESG-RATING AS OF 30.09.2024





Source: Morningstar Direct, SIX

Source: Ethos, SIX

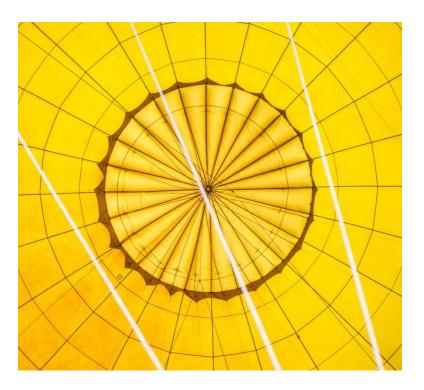


- **1**. Ethos today
- 2. Ethos indices

3. Swiss Responsible Equity Index (SREI)

3a) Methodology3b) Composition3c) Performance

- 4. Swiss Responsible Bond Index (SRBI) ^{4a)} Methodology
 - 4b) Composition
 - 4c) Performance





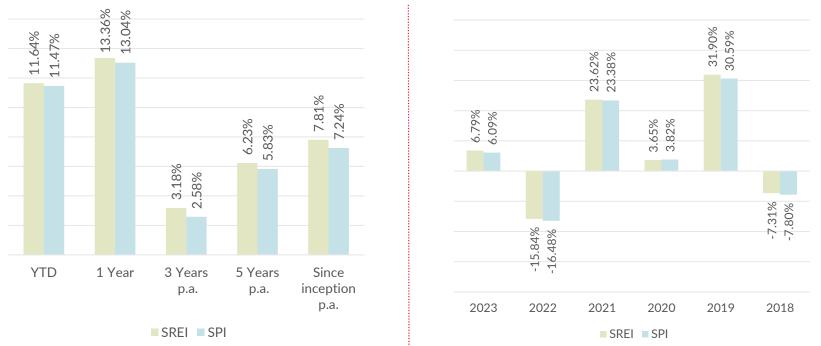
SREI* VS SPI PERFORMANCE FROM 24.09.2018 TO 30.09.2024



*The index performance between September 24, 2018 and December 29, 2023 is a "backtested" performance calculated by SIX. The date of 24.09.2018 corresponds to the annual rebalancing of the SPI by SIX. Historical performance is not indicative of future performance.



SREI* PERFORMANCE TO 30.09.2024 OVER DIFFERENT PERIODS



*The index performance between September 24, 2018 and December 29, 2023 is a "backtested" performance calculated by SIX. The date of 24.09.2018 corresponds to the annual rebalancing of the SPI by SIX.Historical performance is not indicative of future performance.

ethos

PERFORMANCE ATTRIBUTION SREI* VS SPI FROM 24.09.2018 TO 30.09.2024

- Stock selection explains almost 80% of SREI's outperformance since September 24, 2018, the date of the SPI's annual rebalancing by the SIX.
- The biggest contributors to outperformance are the stocks excluded from the index, in particular Credit Suisse and Swatch Group.

	Best Selections	GICS Sector	Weight +/-	Return +/-	Effect		Worst Selections	GICS Sector	Weight +/-	Return +/-	Effect
1	Credit Suisse Group AG	Financials	-1.12	-153.86	3.81	1	Also Holding AG	Information Technology	-0.08	152.74	-0.11
2	The Swatch Group AG Bearer Shares	Consumer Discretionary	-0.43	-88.35	0.64	2	Temenos AG	Information Technology	0.04	-51.25	-0.07
3	Zurich Insurance Group AG	Financials	0.41	70.42	0.38	3	Kuros Biosciences Ltd	Health Care	0.00	211.14	-0.04
4	Compagnie Financiere Richemont SA Class	Consumer Discretionary	0.66	49.52	0.35	4	Accelleron Industries AG Ordinary Shares	Industrials	-0.02	103.82	-0.03
5	Vifor Pharma AG	Health Care	-0.24	-54.85	0.33	5	Romande Energie Holding SA	Utilities	0.03	-117.97	-0.03
6	The Swatch Group AG	Consumer Discretionary	-0.16	-86.31	0.23	6	EFG International AG	Financials	-0.04	35.54	-0.02
7	Sika AG Registered Shares	Materials	-0.02	-105.45	0.15	0	Swissquote Group Holding SA	Financials	-0.04	310.74	-0.02
8	DocMorris AG	Consumer Staples	-0.07	-96.14	0.13	8	GAM Holding AG	Financials	0.00	-157.17	-0.02
9	ABB Ltd	Industrials	0.19	101.37	0.11	9	Meyer Burger Technology AG	Information Technology	0.00	-89.13	-0.02
10	Swiss Life Holding AG	Financials	0.11	92.26	0.09	10	SoftwareONE Holding AG Ordinary Shares	Information Technology	-0.01	1.11	-0.02

Source: Morningstar Direct, SIX

*The index performance between September 24, 2018 and December 29, 2023 is a "backtested" performance calculated by SIX. The date of 24.09.2018 corresponds to the annual rebalancing of the SPI by SIX. Historical performance is not indicative of future performance.



KEY RISK-RETURN FIGURES SREI* VS SPI AS OF 30.09.2024

10.2018 - 09.2024	SREI	SPI
RETURN P.A.	7.57%	7.02%
EXCESS RETURN P.A.	0.51%	
VOLATILITY (ST DEV)	12.75%	12.68%
SHARPE RATIO	0.65	0.61
TRACKING ERROR	0.38%	
INFORMATION RATIO	1.34	
BETA	1.00	1.00
MAXIMUM DRAWDOWN	-19.48%	-19.93%



Direct link to our website & factsheet

Source: Morningstar Direct, SIX

*The index performance between September 24, 2018 and December 29, 2023 is a "backtested" performance calculated by SIX. The date of 24.09.2018 corresponds to the annual rebalancing of the SPI by SIX. Historical performance is not indicative of future performance.




- **1**. Ethos today
- 2. Ethos indices

3. Swiss Responsible Equity Index (SREI) 3a) Methodology 3b) Composition 3c) Performance

4. Swiss Responsible Bond Index (SRBI) ^{4a)} Methodology

- 4b) Composition
- 4c) Performance





CONSTRUCTION PROCESS OF THE SRBI

BASIS UNIVERSE

SBI AAA-BBB (344 issuers)

NEGATIVE SCREENING

Product and conductbased exclusions

Exclusion of assetbacked securities

Excluded issuers (21): in sensitive sectors and / or serious controversy (rating C)

POSITIVE SCREENING

Extra-financial sustainability requirement : Rating min. B+

Uneligible issuers (47): with a rating of B-

FINAL UNIVERSE

SRBI (276 issuers)



ETHOS ASSESSMENT METHODOLOGY DIFFERENT APPROACHES DEPENDING ON THE TYPE OF ISSUER





ETHOS ASSESSMENT METHODOLOGY UNLISTED ISSUERS

SECTOR ASSESS	MENT	COMPANY-LEVEL ASSESSMENT					FINAL	
CONTRIBUTION TO THE ASSESSMENT OF SUSTAINABLE DEVELOPMENT	ESG RATING	IMPACT OF PRODUCTS & SERVICES	ENVIRONME NTAL AND SOCIAL STRATEGY	STAKE- HOLDERS	GOVER- NANCE	ESG CONTRO- VERSIES	ESG RATING	
Exceptional /Long term	A+	impact on the se	The qualitative assessment of a company's extra-financial performance can have an impact on the sector rating of products and services.					
Positive/ transitional	A-	Negative: if the second s	 Positive: if the company significantly outperforms its peers Negative: if the company significantly lags its peers, is exposed to ESG controversies and/or has poor governance practices. 					
Neutral / not significant	B+							
Negative	B-	Exposure to major ESG controversies				С		
		>5% of revenues in sensitive sectors				EXCL.		





ETHOS ASSESSMENT METHODOLOGY (I) SOVEREIGN ISSUERS

ENVIRONNEMENTAL PERFORMANCE

- GHG emissions per capita
- Ecological footprint per capita
- Level of water stress
- Access to clean and affordable energy
- Vulnerability to climate change

SOCIAL PERFORMANCE

- Respect of human rights
- Voice and accountability
- Income inequality
- Human development index
- Gender inequality index

GOVERNANCE PERFORMANCE

SOVEREIGN

ISSUERS

- Control of corruption
- Political stability
- Government effectiveness
- Rule of law
- Quality of regulation

ESG SCORE (0 - 100)

These indicators are drawn from a variety of independent data sources, guaranteeing a solid approach with broad coverage while limiting data availability times (World Bank, UNDP, SDG Transformation Center, World Inequality Lab, Notre-Dame Global Adaptation Initiative, etc.).



ethos

ETHOS ASSESSMENT METHODOLOGY (II) SOVEREIGN ISSUERS

	ESG SCORE (z-score compared with other sovereign issuers)					
	Below -1 standard deviation	Below mean	Above mean	Above +1 standard deviation		
ESG rating based on ESG score	B-	B+	A-	A+		
Downgrade if among the 10% worst performers on the E, S or G pillar	B-	B-	B+	A-		
Exclusion*	С	С	С	С		

* Countries subject to international sanctions, major social violations or which have not ratified the main international treaties on weapons of mass destruction.

than the country in question.



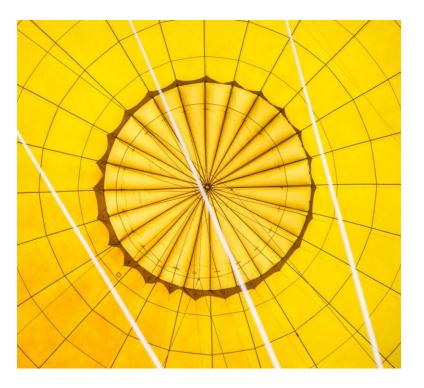
- **1**. Ethos today
- 2. Ethos indices

3. Swiss Responsible Equity Index (SREI) 3a) Methodology 3b) Composition 3c) Performance

4. Swiss Responsible Bond Index (SRBI)

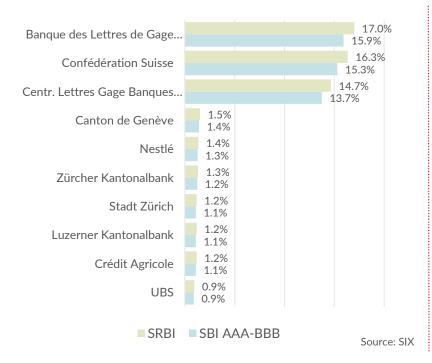
4a) Methodology4b) Composition

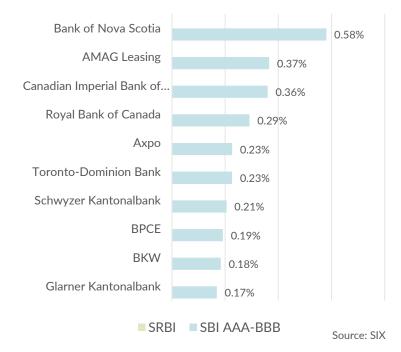
4c) Performance





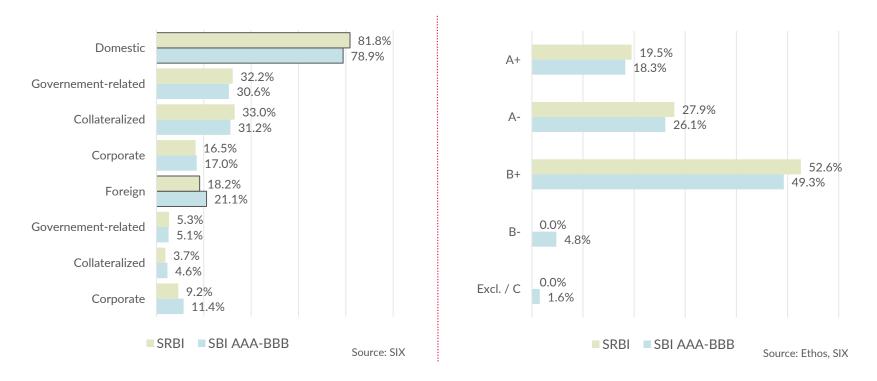
10 LARGEST ISSUERS & 10 LARGEST ISSUERS NOT INCULDED IN SRBI AS OF 30.09.2024





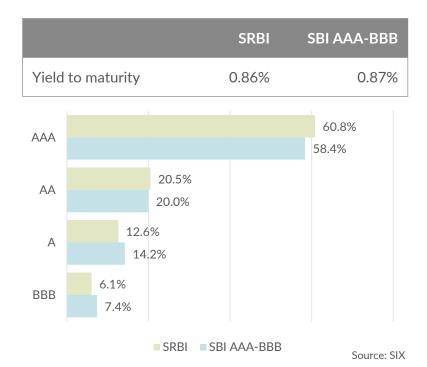


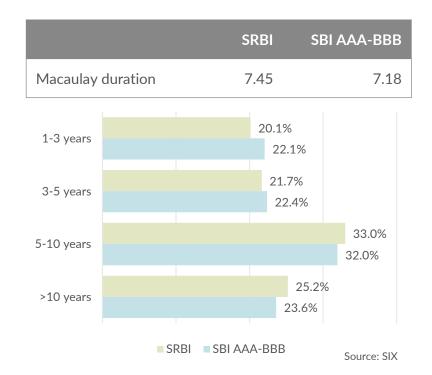
BREAKDOWN OF ASSETS BY DOMICILE AND CATEGORY & BY ETHOS RATING ESG AS OF 30.09.2024





BREAKDOWN BY COMPOSITE SIX RATING AND MATURITY AS OF 30.09.2024








- **1**. Ethos today
- 2. Ethos indices

3. Swiss Responsible Equity Index (SREI) 3a) Methodology 3b) Composition 3c) Performance

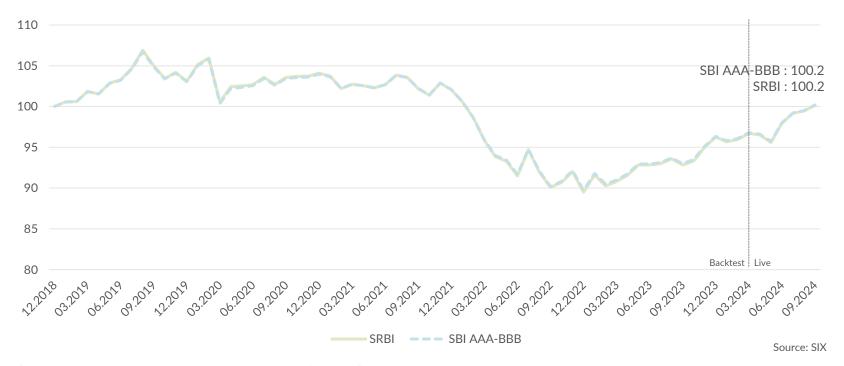
4. Swiss Responsible Bond Index (SRBI)

- 4a) Methodology
- 4b) Composition
- 4c) Performance





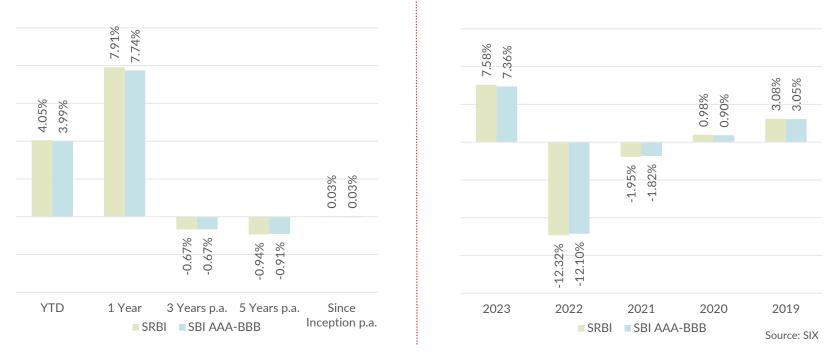
SRBI* PERFORMANCE VS SBI AAA-BBB 01.01.2019 TO 30.09.2024



*Index performance between January 1, 2019 and March 31, 2024 is a "backtested" performance calculated by SIX. Historical performance is not indicative of future performance.



SRBI* PERFORMANCE VS SBI AAA-BBB OVER DIFFERENT PERIODS



*Index performance between January 1, 2019 and March 31, 2024 is a backtested performance calculated by SIX. Historical performance is not indicative of future performance.



SRBI* KEY RISK/RETURN FIGURES VS SBI AAA-BBB AS OF 30.09.2024

01.2019 - 09.2024	SRBI	SBI AAA-BBB
RETURN P.A.	0.03%	0.03%
EXCESS RETURN P.A.	0.00%	
VOLATILITY (ST DEV)	5.12%	4.98%
SHARPE RATIO	0.05	0.05
TRACKING ERROR	0.19%	
INFORMATION RATIO	-0.02	
BETA	1.03	1.00
MAXIMUM DRAWDOWN	-16.29%	-15.91%



Direct link to our website & factsheet

Source: Morningstar Direct, SIX

*Index performance between January 1, 2019 and March 31, 2024 is a backtested performance calculated by SIX. Historical performance is not indicative of future performance.

ethos

Ethos

Place de Pont-Rouge 1 / Case postale 1051 / 1211 Genève 26

Büro Zürich

Glockengasse 18 / 8001 Zurich

info@ethosfund.ch www.ethosfund.ch T +41 58 201 89 89



This marketing document is issued by Ethos Services SA. It is not intended for distribution to, or use by, any person or entity who is a citizen or resident of any locality, state, country or jurisdiction where its distribution, publication, availability or use would be contrary to applicable law or regulation. Only the latest version of the sales prospectus, the regulations and the annual report of the fund or sub-fund is deemed to be the publication on which the investment decisions are based. These documents are available on the website www.ethosfund.ch or from the Ethos offices mentioned above. The information or data contained in this document constitutes neither an offer nor a solicitation to buy, sell or subscribe to securities or other financial instruments. The information, opinions and estimates contained herein reflect a judgement at the time of publication and are subject to change without notice. Ethos Services SA has not taken any steps to ensure that the funds or sub-funds of funds mentioned in this document are suitable for each individual investor and this document is not a substitute for independent judgement. The value and returns of the securities or financial instruments mentioned in this document may fluctuate upwards or downwards and investors may not get back the full amount originally invested. The risk factors are described in the fund prospectus. It is therefore not intended to reproduce them in full here. Past performance is not a guide or guarantee of future results. The performance data does not include any commissions or fees charged on the subscription or redemption of units. This marketing material is not intended to replace the detailed documentation issued by the Fund or the information that investors must obtain from the financial intermediary or intermediaries responsible for their investments in the units of the funds or sub-funds mentioned in this document. If the portfolio consists of assets denominated in other currencies, the risk associated with exchange rate fluctuations may remain.

